

North Field


Top of drawing is facing north, toward 32nd Street


East Property Border: 3 foot wide swath between property line and planting of native grasses, shrubs, and trees



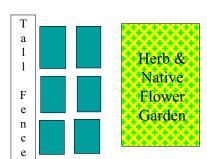








Row of Hackberry Trees



Vegetation Key: A sample of potential plant choices

Taller, Native Prairie grasses:

Fundamental principles: • restoration of high plains prairie; • dependence on native grasses and forbs; • vegetation attractive to native birds, pollinators, butterflies; • sustainable environment, drought tolerant, Z4 vegetation, requiring minimal upkeep; • organic gardening practices with minimal herbicides and pesticides; • aesthetically pleasing; • serene, life-enhancing

Big Bluestem (Andropogon gerardii) Switchgrass (Panicum virgatum)

Indian Grass (Sorghastrum nutans)

One non-native: Karl Foerster Feather Reed Grass (*Calamagrostis x acutiflora*) Shorter native grasses and flowering perennials:

Little Bluestem (Schizachyrium scoparium)

Prairie Dropseed (Sporobolus heterolepis)

Sideoats Grama (Bouteloua curtipendula)

Northern Bedstraw (Galium boreale)

Coneflowers (Echninacea & Ratibida species) & Blackeyed Susan

Blackeyed Susan (Rudbeckia subtomentosa)

Aster/Sunflower family: Asters, Coreopsis, Sneezeweed, *Silphium* Ironweed, *Liatris*,

Hackberry



Garden Area (30' x 10'): Six raised vegetable beds Each bed 8' x 3' (crops might include tomatoes, beans, cucumbers, carrots, beets, lettuce). Flower & Herb Garden (east of vegetable garden) Flowers would be prairie natives (e.g. Prairie Smoke, Wild Geranium, Coneflowers, Golden Alexander, Prairie Alumroot, Harebells, Spiderworts, Culver's Root, Prairie Phlox, Agastache, Asclepias, etc.)

Ornamental tree or shrub (perhaps not native); options include lilac bush, flowering pear or crab

W

Shrubs and forbs for northeast corner; options include False Indigo (Baptisia *australis*), Juneberry, Joe-Pye Weed, Forsythia (not native)



Large Tree (at corner of north and west property line

Dimensions: field is approximately 210 feet long (from street to north end of property) and 150 feet wide. This plan would leave large open grassy area available for parking (though might at a later time introduce native grasses). Note: this schematic drawing is not to scale.

Road

Driveway

Church Building